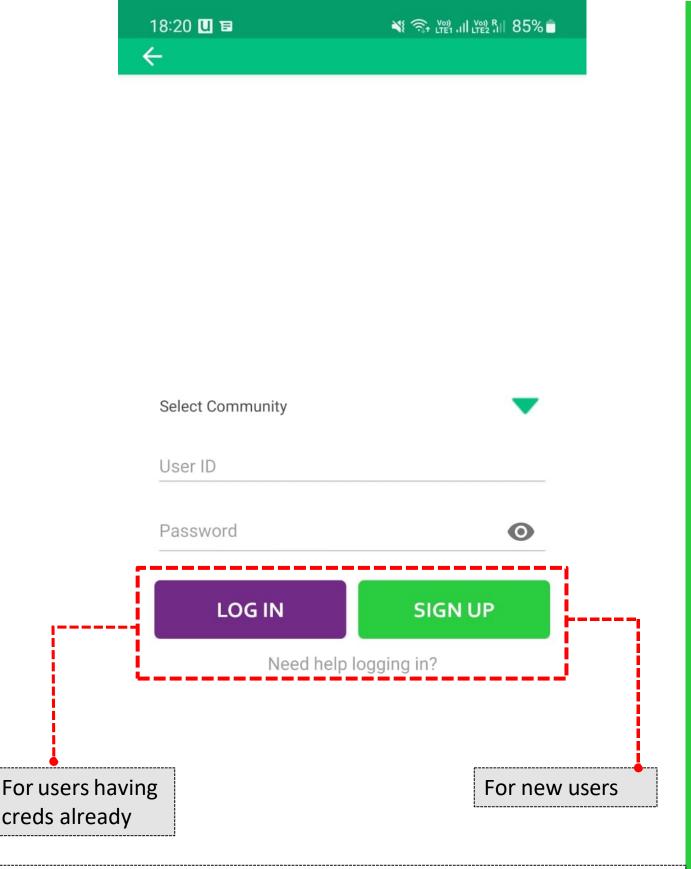


1. Install the QRyde app and the following splash screen appears "QRyde for Riders"

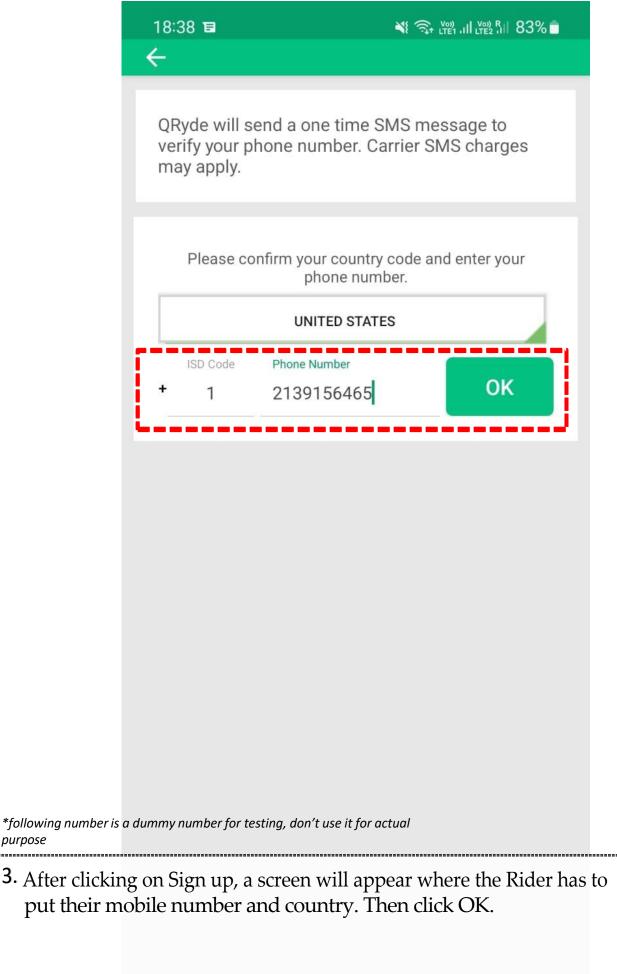
Ο

<



2. After waiting for few seconds, the home screen appears which provides an option to enter Rider App either through "LOG IN" with existing credentials or "SIGN UP" for new users

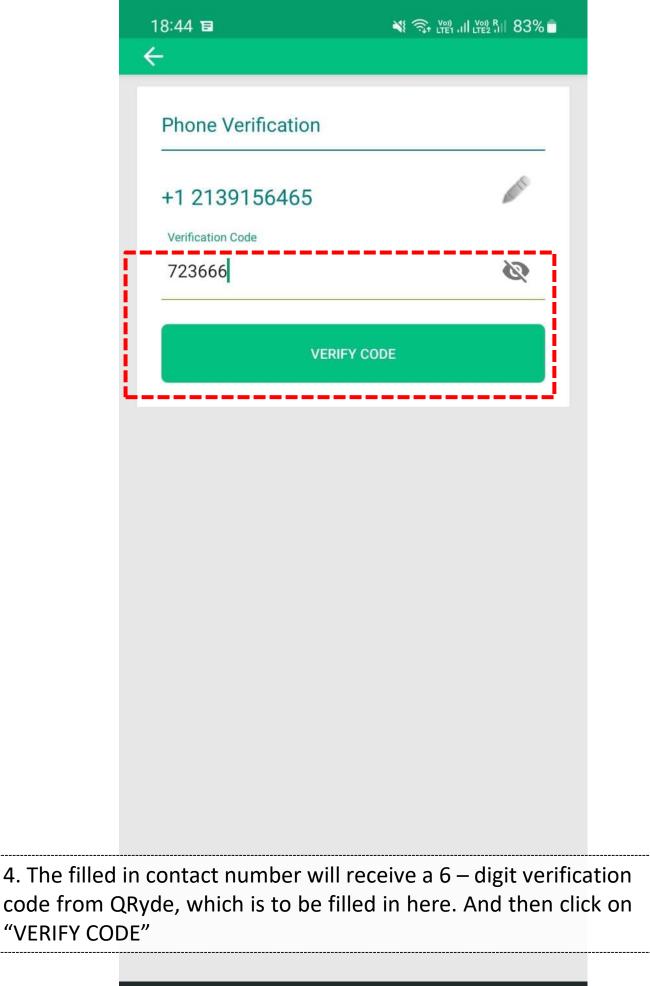
<



<

111

purpose



Ο

<

18:47 🗉	💐 🙃 (mi lin tes în 82% 🗖
<del>&lt;</del>	
+	
First Name	
Last Name	
User ID	
Email Address	
Password	
Community code(C	ptional)
Let's	Go!
You agree to the <u>Te</u>	rms of Service and
Privacy St	atement.

5. A screen appears to create the Rider's profile – First Name, Last Name, User ID, Email Address and Password which are mandatory. The community code is a an optional field.

<

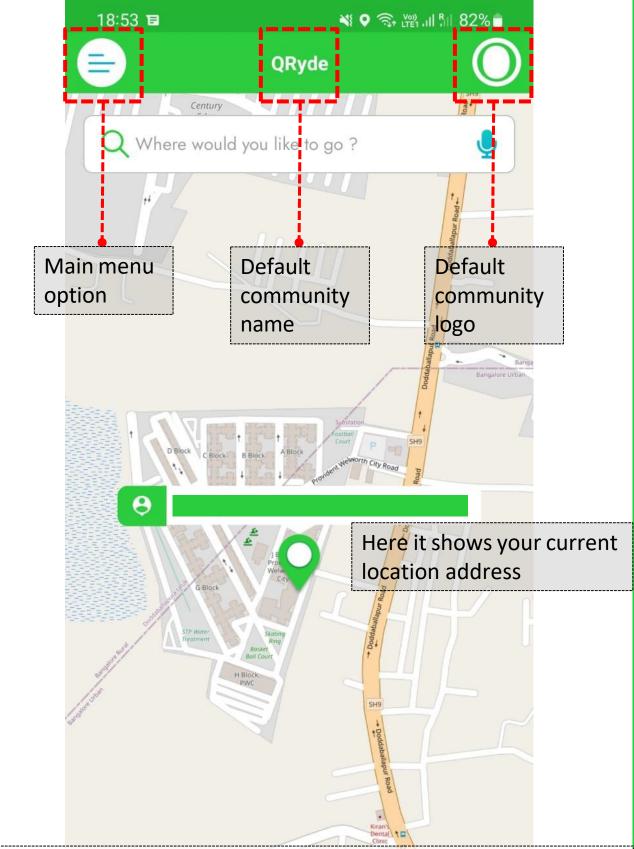
Ш

Bil   First Name   Smith   Last Name   User ID   Billsmith@email.com   Email Address   Smith9876
First Name Smith Last Name User ID Billsmith@email.com Email Address
Smith Last Name User ID Billsmith@email.com Email Address
Billsmith@email.com Email Address
Password MicroMOO2
Community code(Optional)
Let's Go! You agree to the <u>Terms of Service</u> and <u>Privacy Statement</u> .
ne mandatory fields for successful registration. The

Ο

<

6. Fill in all the man click on "Let's Go"



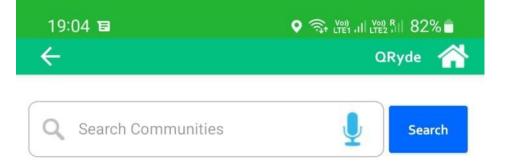
7. A default screen appears with your current location on Map. As of now the Rider is the part of QRyde community, which is a default community. The main menu option is on Left and QRyde logo is on the Right

18:59 🖬		% 💼
	QRyde	
QRyde	Home Future Trips	2
+	Payments	
LJ	Past Trips	Burga
	Advanced Options	galore Urban
	Leave	
	Help	
	About	2
	Logout	1
		2
		4

8. From here, the Rider has to choose community. We have "MICROMOO2" as our community. Click on "+" option to proceed.

 $\cap$ 

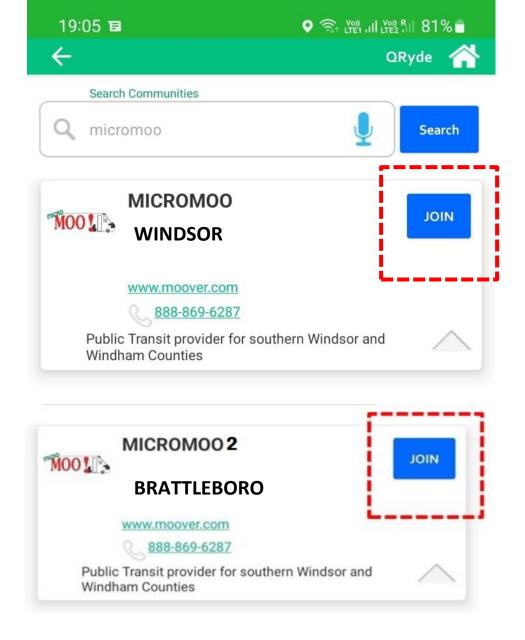
<



## 9. The following screen appears to search the community

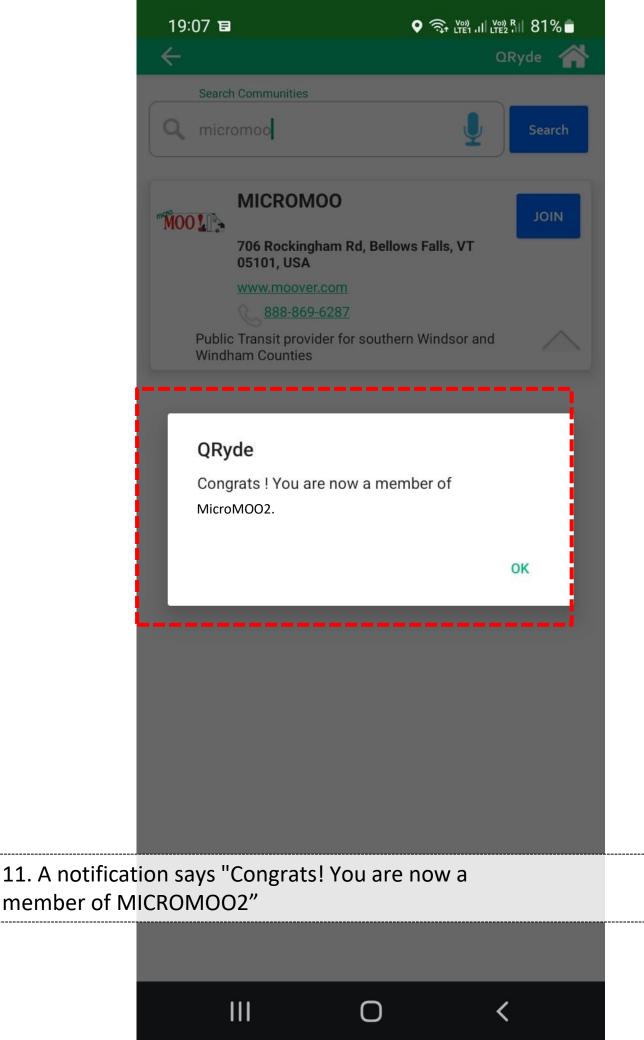
Ο

<



10. Search for the community "MICROMOO2" and then click on "JOIN" on the community option.

<



19:10 <b>1</b>	3		31% 💼
	MICROMO	0	10)
	Hermonia Fonda Converti		MA
Qw	here would you like to g	0?	<b>Q</b>
	Anne Maria Maria Maria Maria Maria Maria Maria Maria Maria Maria Maria Maria Maria Maria Maria Maria Maria Maria Maria Maria Maria Maria Maria Maria Maria Maria Maria Maria Maria Maria Maria Maria Maria Maria Maria Maria Maria Maria Maria Maria Maria Maria Maria Maria Maria Maria Maria Maria Maria Maria Maria Maria Maria Maria Maria Maria Maria Maria Maria Maria Maria Maria Maria Maria Maria Maria Maria Maria Maria Maria Maria Maria Maria Maria Maria Maria Maria Maria Maria Maria Maria Maria Maria Maria Maria Maria Maria Maria Maria Maria Maria Maria Maria Maria Maria Maria Maria Maria Maria Maria Maria Maria Maria Maria Maria Maria Maria Maria Maria Maria Maria Maria Maria Maria Maria Maria Maria Maria Maria Maria Maria Maria Maria Maria Maria Maria Maria Maria Maria Maria Maria Maria Maria Maria Maria Maria Maria Maria Maria Maria Maria Maria Maria Maria Maria Maria Maria Maria Maria Maria Maria Maria Maria Maria Maria Maria Maria Maria Maria Maria Maria Maria Maria Maria Maria Maria Maria Maria Maria Maria Maria Maria Maria Maria Maria Maria Maria Maria Maria Maria Maria Maria Maria Maria Maria Maria Maria Maria Maria Maria Maria Maria Maria Maria Maria Maria Maria Maria Maria Maria Maria Maria Maria Maria Maria Maria Maria Maria Maria Maria Maria Maria Maria Maria Maria Maria Maria Maria Maria Maria Maria Maria Maria Maria Maria Maria Maria Maria Maria Maria Maria Maria Maria Maria Maria Maria Maria Maria Maria Maria Maria Maria Maria Maria Maria Maria Maria Maria Maria Maria Maria Maria Maria Maria Maria Maria Maria Maria Maria Maria Maria Maria Maria Maria Maria Maria Maria Maria Maria Maria Maria Maria Maria Maria Maria Maria Maria Maria Maria Maria Maria Maria Maria Maria Maria Maria Maria Maria Maria Maria Maria Maria Maria Maria Maria Maria Maria Maria Maria Maria Maria Maria Maria Maria Maria Maria Maria Maria Maria Maria Maria Maria Maria Maria Maria Maria Maria Maria Maria Maria Maria Maria Maria Maria Maria Maria Maria Maria Maria Maria Maria Maria Maria Maria Maria Maria Maria Maria Maria Maria M	X	
	QRyde	×	
	Enter details for ver	fication.	25
	irst Name		San Company
	Bill		Approx.
	ast Name		NP /
	Smith		
	02/02/1900		
	Verify		N.L.G

12. After joining community, enter details for verification.The first name and last name is automatically filled fromregistration detail and needs to be validated by putting DOB. Then

<

click "Verify"

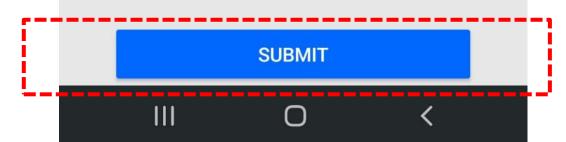
9 13	♥ रक्त Lynn 11 Lynn 73% ∎
En	ter details
Street Number	
Street Name	
Entrance	
City/Town	•
County	•
State Code	
Zip	

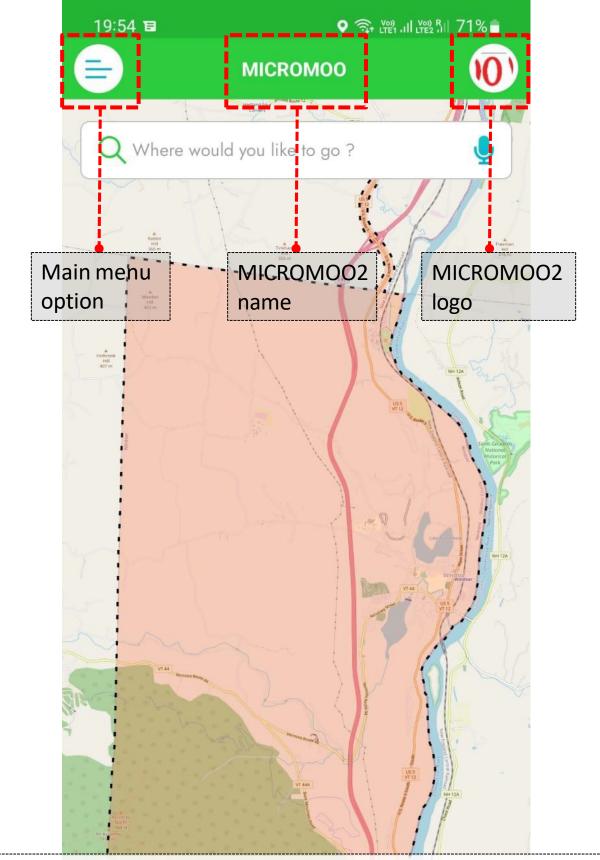
13. Since the Rydelog user hasn't been found, you need to fill in in the details – Street number, Street name, Entrance, City / Town, County, State Code and ZIP

0	Rydelog user not fo	und	
	SUBMIT		
111	Ο	<	


05301	♥ 🙃 \\
Enter	details
Street Number 86	
Street Name Back Mountain Ro	ł
Entrance	
City/Town Brattleboro	-
County Windham	-
State Code VT	
Zip 05301	

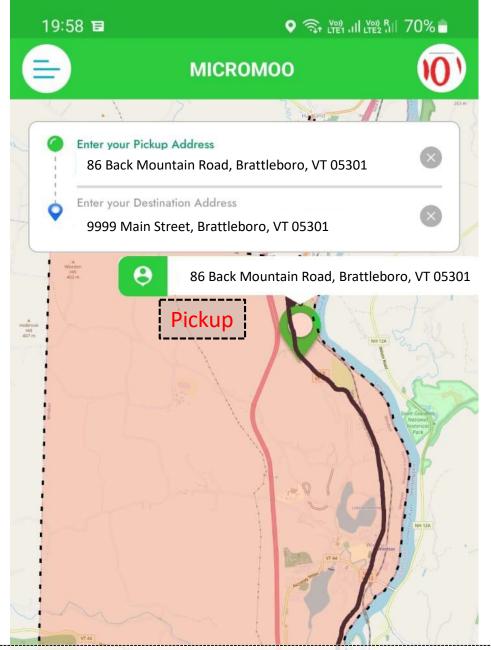
## 14. After filling in the following details, click on "SUBMIT"



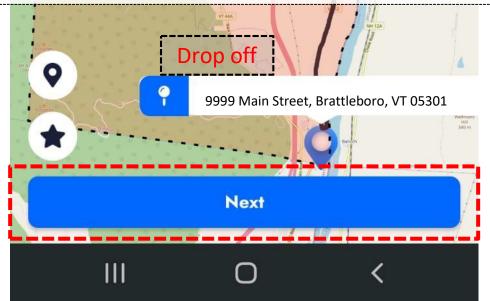


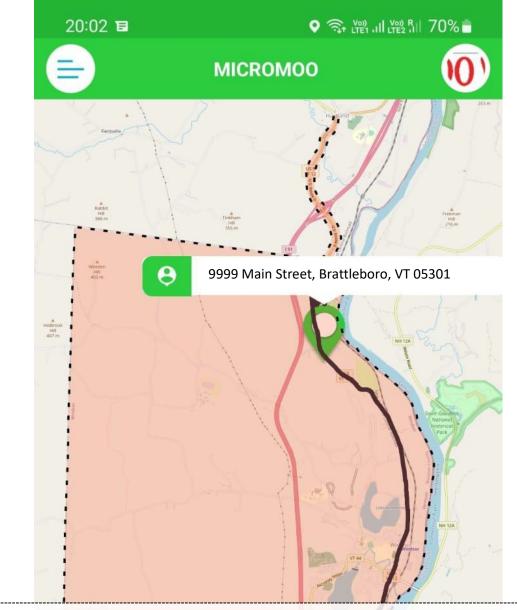
15. The following screen appears, where you can see the main menu option, MICROMOO2 community name and logo and zone map



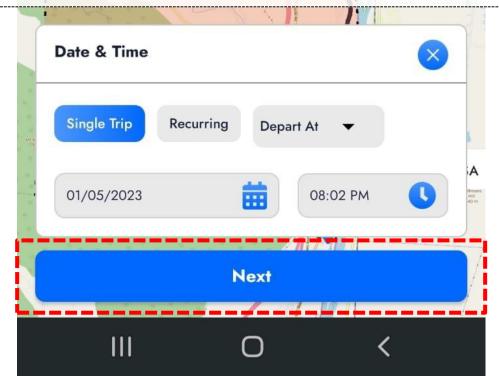


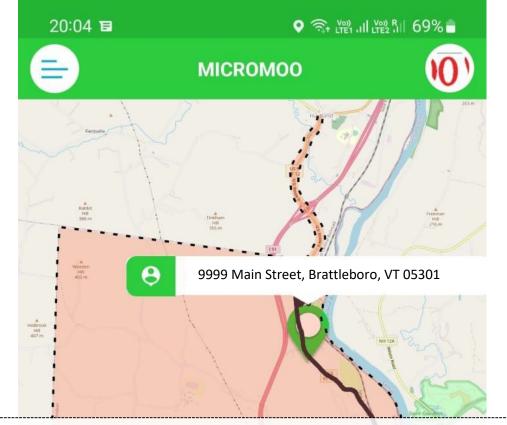
16. Add "destination address" to the option which says "Where would you like to go?". The pick up address will automatically fetch your current location. After filling in details click on "NEXT"



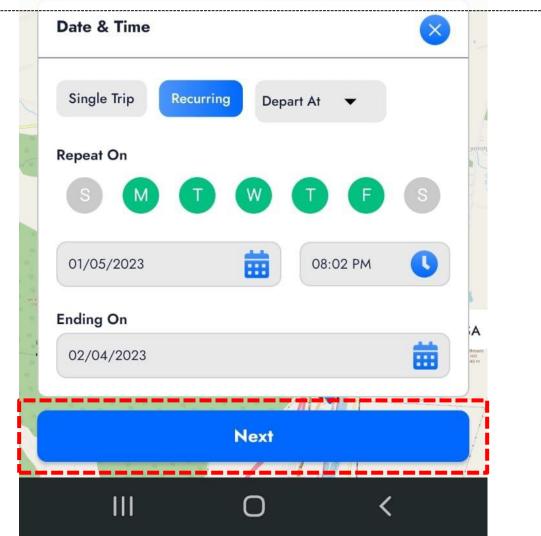


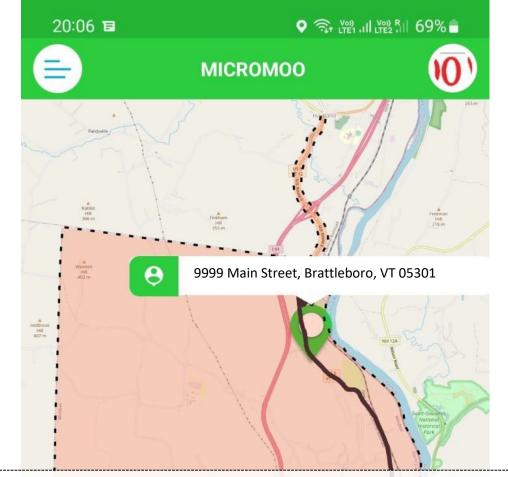
17. For a one-way trip, fill in the date and depart at / arrive by timings. Then click on "NEXT"



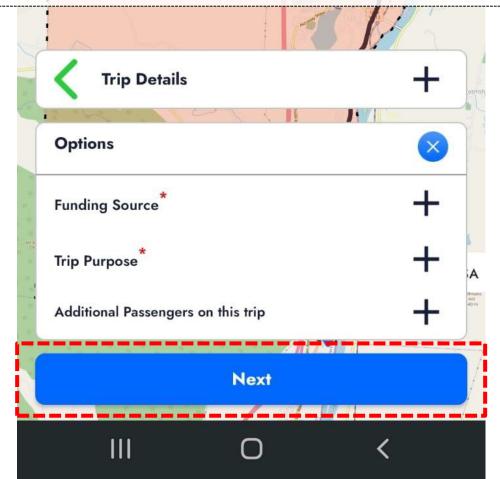


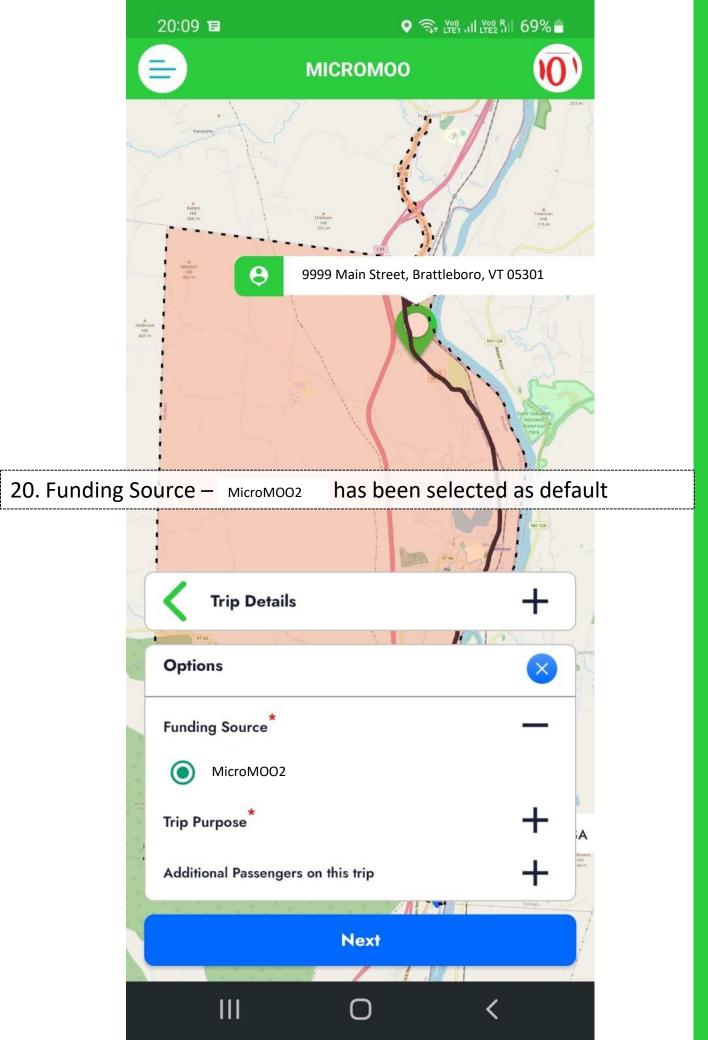
18. For recurring trips the following screen appears where you fill in repeat days, start date, end date and the timings. Then click on "NEXT"

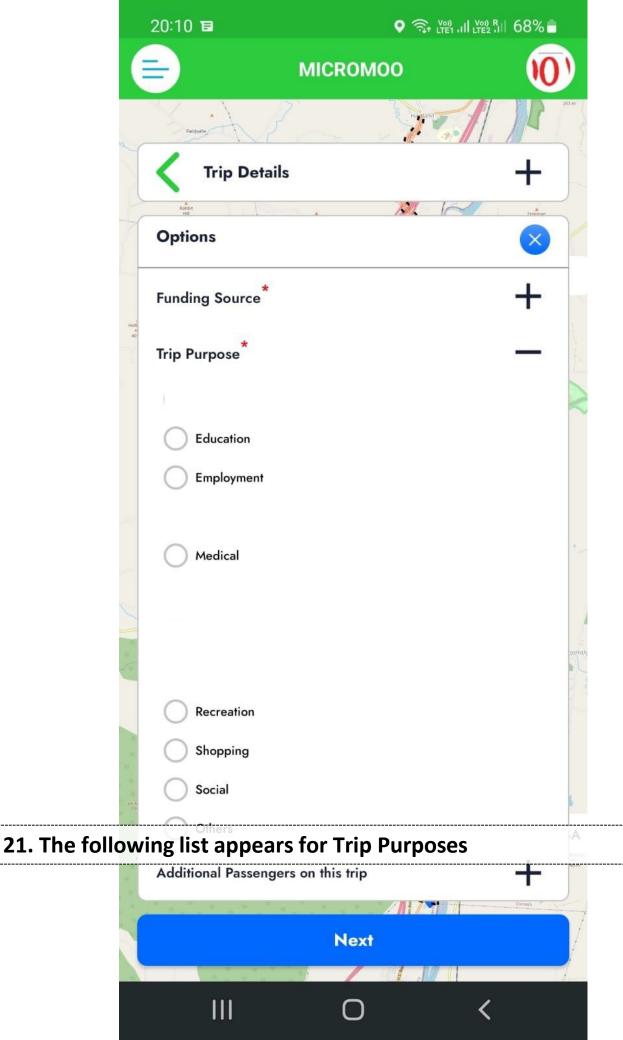




19. Then options like - Funding source, Trip Purpose and Additional Passengers on this trip are to be filled in. Asterisk (\*) has been marked on mandatory fields.



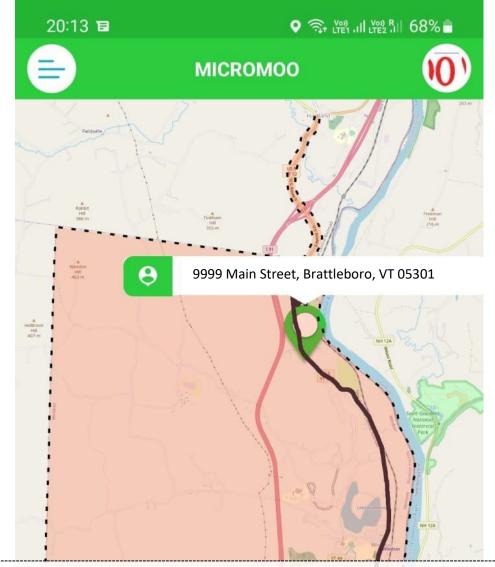




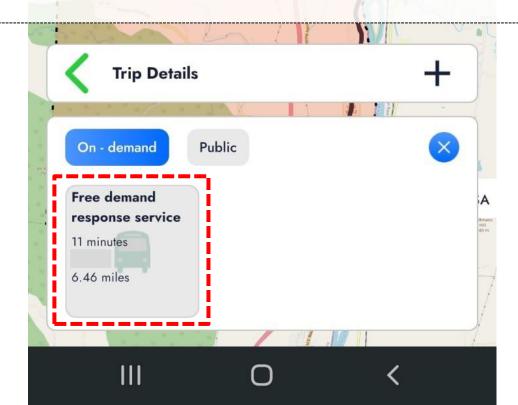
20:11 🗉	
Trip Details	+
Options	
Funding Source*	+

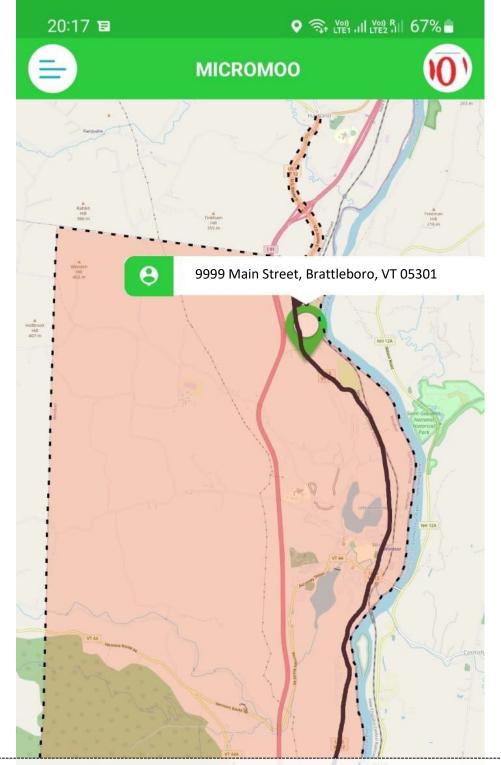
22. An additional passenger can be added as required. Then click on "NEXT" for further proceeding

equire No	d) on Disa	bled	OR		Disabl	ed
-	0	+	Toddlers (<= 4)	-	0	+
-	0	+	Youth (5-18)	-	0	+
-	0	+	Typical (19-54)	-	0	+
-	0	+	Silver (55-64)	-	0	+
-	0	+	Gold (>=65)	-	0	+
-	0	+	DCT Qualified Disabled Passenger	-	0	+
ervice	Anima	I				



22. The rider needs to be selected under ON - DEMAND "FREE DEMAND RESPONSE SERVICE".





23. Proceed with "BOOK TRIP" option to complete the booking

